

"Education through Struggle" mural at the UCLA Asian American Studies Center

# From Exclusion to Inclusion: Reframing the AAPI Narrative & Cross-Racial Solidarity Building

Melany De La Cruz-Viesca May 25, 2022 UCLA Asian American Studies Center

#### Overview

- Who are AAPIs? How have AAPI communities changed over time?
- Complex History of Exclusion against Asians in America and Racialized Tropes
- Educating and Caring Across Generations



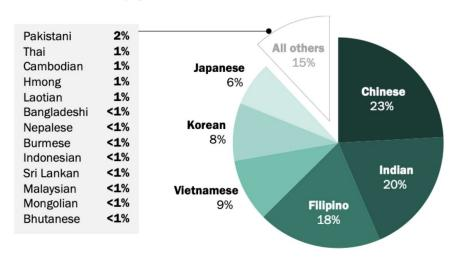
#### Six Asian origin groups in the U.S. had populations of at least 1 million people in 2019 ...

In thousands

		Population		% growth,
Origin group	2019	2010	2000	2000-2019
Chinese	5,399	4,010	2,865	88%
Indian	4,606	3,183	1,900	142%
Filipino	4,211	3,417	2,365	78%
Vietnamese	2,183	1,737	1,224	78%
Korean	1,908	1,707	1,228	55%
Japanese	1,498	1,316	1,160	29%
Pakistani	554	409	204	171%
Thai	343	238	150	128%
Cambodian	339	277	206	64%
Hmong	327	260	186	75%
Laotian	254	232	198	28%
Bangladeshi	208	147	57	263%
Nepalese	198	59	9	2,005%
Burmese	189	100	17	1,031%
Indonesian	129	95	63	105%
Sri Lankan	56	45	25	127%
Malaysian	38	26	19	106%
Mongolian	27	18	6	358%
Bhutanese	24	19	<1	11,288%

... accounting for 85% of the nation's Asian population

% of the U.S. Asian population that is \_\_\_\_, 2019



Note: "Chinese" includes those identifying as Taiwanese. "All others" includes the category "Other Asian, not specified." Figures may not add up to 100% due to rounding. Source: For 2019, Pew Research Center analysis of 2019 American Community Survey 1-year estimates (Census Data). For 2000 and 2010, population estimates from U.S. Census Bureau, "The Asian Population: 2010" Census Brief, Table 6.

#### PEW RESEARCH CENTER

#### Native Hawaiian and Other Pacific Islander Population by Ethnic Group

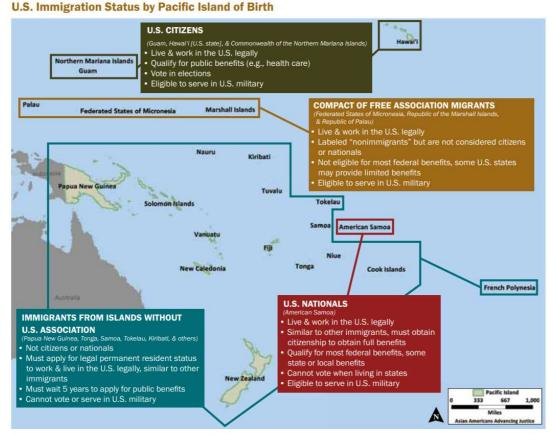
	Estimate	Estimate	
Total Groups Tallied:	1,452,822		
Native Hawaiian	599,868	41.3%	
Samoan	208,942	14.4%	
Tongan	63,078	4.3%	
Other Polynesian	20,872	1.4%	
Guamanian Or Chamorro	158,740	10.9%	
Marshallese	34,191	2.4%	
Other Micronesian	65,003	4.5%	
Fijian	47,132	3.2%	
Other Melanesian	2,386	0.2%	
Other Pacific Islander, Not Specified	252,610	17.4%	

Native Hawaiians are more likely to be multiracial than any other racial group.

NHOPIs of mixed-race will comprise over half the population a quarter century from now.

Source: ACS 2019 (5-Year Estimates)

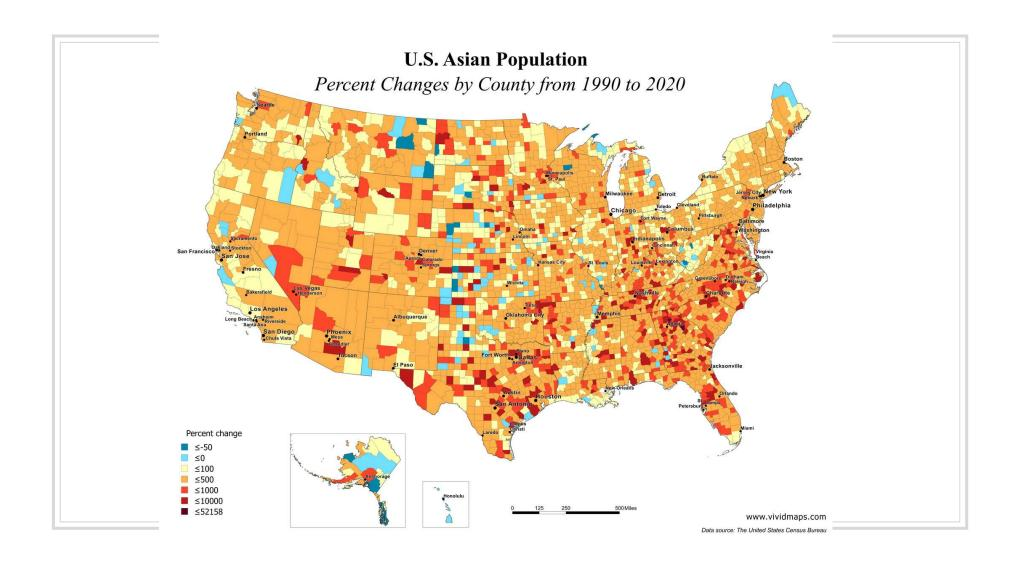
Paul Ong, Elena Ong, and Jonathan Ong (2016) The Future of Pacific Islander America in 2040. AAPI Nexus: Policy, Practice and Community: 2016, Vol. 14, No. 1, pp. 1-13.



NHPIs in the United States have vastly different rights and privileges depending upon where they originated from.

**Source:** Empowering Pacific Islander Communities & Asian Americans Advancing Justice, 2014.


U.S. Citizenship and Immigration Services, National Immigration Law Center, U.S. Department of the Interior, Office of Insular Affairs; Hawai'i Appleseed Center for Law and Economic Justice; APIAHF 'Access to Health Coverage for Pacific Islanders in the United States." Note: Smaller Islands not labeled on map. Information provided on the chart is generalized information based on islands of birth. The information above may not be true for all immigrants born on these islands. Native Hawaiians living in Hawai'i are indigenous people and not immigrants. As indigenous people, Native Hawaiians qualify for other federal benefits through programs such as the Hawaiian Homes Commission Act.



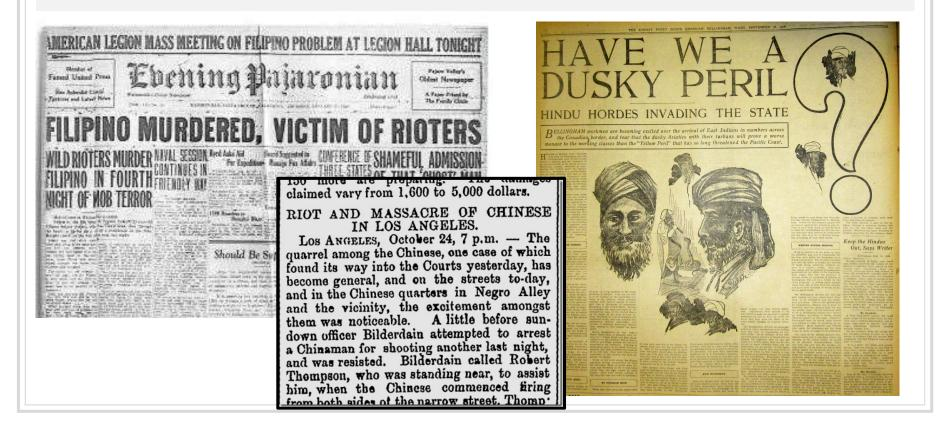
## A Long History of Anti-Chinese Sentiment & Violence in America

## Anti-Chinese attacks shadowing the "Long Depression"


- 1871 Los Angeles Chinatown Massacre
- 1877 San Francisco Riot
- 1885 Wyoming Rock Springs Massacre
- 1885 Tacoma Riot and Chinese Expulsion
- 1886 Seattle Riot
- 1887 Oregon Chinese Massacre Cove
- 1907 Pacific Coast race riots



#### Violence & Exclusion



#### Segregation & Exclusion





WESTERN DEFENSE COMMAND AND FOURTH ARMY WARTIME CIVIL CONTROL ADMINISTRATION

Presidio of San Francisco, California May 3, 1942

#### INSTRUCTIONS TO ALL PERSONS OF ANCESTRY

#### Living in the Following Area:

weight as Find Street to Figures Street; these archesterly as Figures Street to me gons to testions.

Pursuant to the provisions of Civilian Euclisian Corlet No. 33, this Headquarters, short May 3, 1942, all perceases of Japanese ancestry, both alies and association, will be executed from the above area by 12 o'clock none, P. W. T., Saturday, May 9, 1942.

No Japanese persons lowing in the above area will be permitted to change residence after 12 o'clock none, P. W. T., Sunday, May 3, 1942, whitout obtaining special permission from the representative of the Commanding General, Seathern California Sector, at the Japanese Limit Cauchy, 120 North San Pedro Street, Las Angeles, California.

Such permits will only be granted for the purpose of uniting members of a family, or in cases of grave emergency. The Civil Control Station is equipped to assist the Japanese Lordon.

tock. Provide temporary residence elsewhere for all Japanese in family groups. Transport persons and a limited amount of clothing and equipment to their new

3. Provide temporary residence elevelure for all Japanese in family groups.

4. Temporary persons and a limited mount of clothing and equipment to their new esidence.

The Following Instructions Must Be Observed:

1. A responsible member of each family, perfeasibly the head of the family, or the person in whose name most of the property is held, and each individual living alone, will report to the Cairl Cantrell Station to receive further the company of the control of the control Station to receive further the company of the control of the control Station to receive further the company of the control of the control of the Cairl Cantrel Station to receive further the Cairl Cantrel Station to receive further the Cairly of the Cairly of

Go to the Civil Control Station between the hours of \$100 A. M. and \$100 P. M., Monday, May 4, 1942, or between the hours of 8:00 A. M. and \$100 P. M., Tuesday, May 5, 1942, to receive further instructions.

## The "Perpetual Foreigner" Syndrome

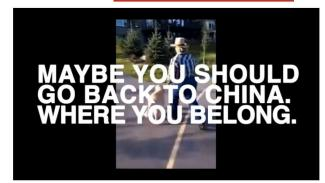


Choy, et al, The Coming Man

Where are you REALLY From?







#### **Model Minority & Bamboo Ceiling**



Source: 2017 study from Yale Law School and the National Asian Pacific American Bar Association

## **Asian Americans & Invisibility**



Asian Americans remain invisible despite their economic and cultural contributions—58% of Americans couldn't name a prominent Asian American and 42% couldn't name a significant Asian American historical moment more recent than the internment of Japanese Americans during World War II.

Source: 2022 The STAATUS (Social Tracking of Asian Americans in the U.S.) Index

### Do you know who is Patsy Mink?



First Woman of Color Elected to Congress in 1964

Authored the first draft and co-authored the final Title IX legislation, which changed opportunities in education for women.

**Must Watch:** Need to Talk: Patsy Mink Changed Everything for Women in Sports

https://247sports.com/high-school/washington/Video/We-Need-to-Talk-Patsy-Mink-Changed-Everything-for-Women-in-Sport-11075014/

## The "Dragon Lady" Stereotype







#### The Public Safety of AAPI Women

Stop AAPI Hate Statistics: 10,370 incidents reported from 3/19/20 to 9/30/21. Hate incidents reported by women make up 62.0% of all reports.



Mourners visit and leave flowers at the site of two shootings at spas across the street from one another, in memorial for the lives lost, on March 17, 2021 in Atlanta, Georgia. Suspect Robert Aaron Long, 21, was arrested after a series of shootings at three Atlanta-area spas left eight people dead on Tuesday night, including six Asian women. Megan Varner, Getty Images



A person holds a candle during a vigil, Jan. 18, 2022, in New York's Times Square, in honor of Michelle Alyssa Go, a victir of a subway attack several days earlier. Yuki Iwamura, AP

Source: USA TODAY: https://www.usatoday.com/story/life/health-wellness/2022/05/10/asian-fetishization-isnt-flattery-how-weve-dehumanized-asian-women/7450959001/

## Letters for Black Lives | Inaugural ENG Letter LETTERS FOR BLACK LIVES LETTERS FOR BLACK LIVES



Watch video at: https://youtu.be/vrR-8 odGh4

Read the letter, as well as its various translations to Korean, Urdu, Vietnamese, Tagalog and other languages at: https://lettersforblacklives.com/



#### **Letters for Black Lives**

An Open Letter Project on Anti-Blackness

The letter also brought up a subject that Xu and many others felt really uncomfortable broaching with their parents: anti-blackness in Asian-American and immigrant communities. Here's some of what they wrote:

"When a policeman shoots a Black person, you might think it's the victim's fault because you see so many images of them in the media as thugs and criminals. After all, you might say, we managed to come to America with nothing and build good lives for ourselves despite discrimination, so why can't they?"

#### **Hundreds Are Volunteering to Escort Elderly Asian Americans in Oakland's Chinatown**



To help deter further attacks against the Asian community, hundreds of volunteers have signed up to accompany older Asian Americans walking around Oakland's Chinatown. Of the more than 2,800 anti-Asian attacks reported nationally between March 19 and Dec. 31 last year, 7.3% involved victims aged 60 and above, according to Stop AAPI Hate. A new surge in attacks -- particularly in California's Bay Area -- has been reported in the past few weeks. One of the recent attacks involved an 84-year-old Thai American man who was shoved to his death, an incident that his loved ones are calling an act of racism.

## **Standing Together in Solidarity**























 $\underline{https://www.seeusunite.org/unite/}$ 

https://www.kcet.org/news-community/may-19th-project

"We may have all come on different ships, but we're in the same boat now." -Rev. Dr. Martin Luther King Jr.

Thank You!